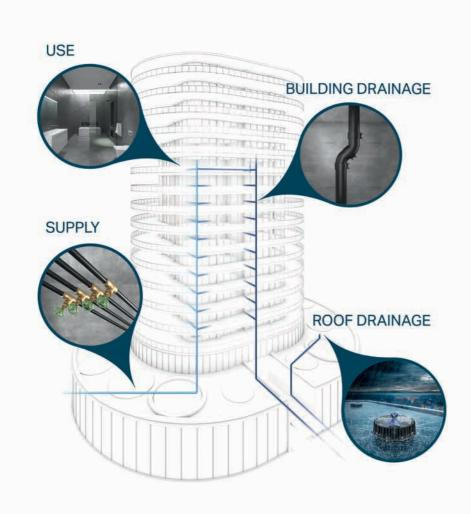




FROM BEGINNING TO END

GEBERIT SYSTEMS FOR THE WHOLE BUILDING

Geberit systems deliver solutions for water supply, use, flushing and drainage.



1 SUPPLY

Geberit supply systems are easy to install, have high pressure and temperature resistance and low noise transmission.

2 USE

Geberit owns several ceramic brands that meet all the requirements regarding design, longevity and hygiene. Geberit sanitary systems have continually set trends for 150 years.

3 BUILDING DRAINAGE

Geberit waste water drainage systems meet all the expectations regarding an easy installation, reliability, capacity and soundproofing properties.

4 ROOF DRAINAGE

Geberit roof drainage systems cover solutions for domestic, industrial and commercial applications.



ALL INCLUSIVE

Geberit has got more to offer than only products. Through constant research and development Geberit makes sure that their technology and design not only meets the standards but is state-of-the art.

Besides the product range, Geberit offers a lot more services:



CERAMICS & FURNITURE



SANITARY SYSTEMS



PIPING SYSTEMS



LOGISTIC SERVICES



SUPPORT MATERIAL



TRAININGS



SPECS & DESIGN



TECHNICAL SUPPORT



AFTER SALES SERVICE

 $_{4}$



KNOW-HOW INSTALLED

The piping systems of Geberit stand for know-how in the field of sanitary technology. From supply systems for residential, industry and public buildings, to drainage systems for roofs and buildings, Geberit provides a huge range of products and stateof-the-art technological solutions in the area of hydraulics, fire protection, sound insulation, reliability and



GEBERIT DUOFIX INSTALLATION SYSTEM

The Geberit Duofix
Installation System is
quickly installed, offers a
lot of design possibilities in
your bathroom and fulfils all requirements for sound and fire protection. The Duofix system studs are inserted tool-free



GEBERIT MEPLA





GEBERIT MAPRESS

This metal piping system that comes in several different compositions is made for all sorts of supply installations: for domestic but also industrial applications.



CONTENTS

GEBERIT CERAMICS AND GEBERIT AQUACLEAN

GEBERIT DUOFRESH, ACTUATORS, AND THE COLOUR CONCEPT









SHOWER DRAINS

BEHIND THE WALL

GEBERIT URINAL SYSTEM









TAP SYSTEMS AND URINAL




WATER SUPPLY SYSTEMS

PIPING SYSTEMS FOR BUILDING DRAINAGE

JUST LIKE **PORCELAIN SKIN**

SMOOTH SURFACES



BATHROOM CERAMICS PLANE AND GLAZED

Geberit offers a huge variety of ceramic products like toilet bowls, bidets, washbasins and urinals. Most of the products can be provided with KeraTect, a special fired to form glaze that makes the surface practically non-porous which reduces the building-up of dirt and bacteria. That makes cleaning a lot easier. Rimfree toilets and urinals add also much to a hygienic bathroom, as there are no hidden hollow spots. Dirt is easy to see and can be removed in a flash.

CUTTING A FINE FIGURE:

- · A vast variety of products available
- Long-lasting quality
- Special fired to form glaze available (KeraTect glaze)
- Hygienic surfaces



- Big variety of products
- Big variety of designs
- Outstanding and long-lasting quality
- Almost non-porous surfaces with KeraTect glaze



- The Geberit WCs with TurboFlush provides a flushing performance that is 10 times better than the standard requirements
- Less cleaning agent necessary
- More hygienic as there are no hiding places for germs
- A lot of Rimfree ceramics available
- Almost non-porous surfaces with KeraTect glaze

FEEL FRESH WITH WATER

CLEAN AT THE TOUCH OF A BUTTON



GET CLEANED WITH WATER

Water is irreplaceable for hygiene and our well-being. It is all the more astonishing that we are satisfied with only toilet paper when going to the toilet. Because water cleanses, refreshes and gives us a new sense of well-being. If you clean yourself with water after using the toilet, you feel as if you have just had a shower.

The Geberit AquaClean is the toilet that cleans you with water. A new kind of personal hygiene that is gentle and natural. It gives you a sense of freshness and cleanliness that you will soon not want to live without. There is a perfect model for every bathroom.



GEBERIT AQUACLEAN FULL SOLUTIONS

Geberit AquaClean Mera provides complete convenience and meets the highest design and function demands. The AquaClean Sela features a timeless, purist design. This elegant shower toilet is characterised by a clear expression of form, high-quality materials and functions that are extremely simple and intuitive to use.

The AquaClean Tuma shower toilet is a compact all-rounder which offers surprisingly versatile possibilities for every bathroom.

MOST PRIVATE LUXURY:

- A new level of comfort for your bathroom
- New whirlspray technology
- Seat heating, orientation light and TurboFlush available




- Perfect model for every bathroom
- Big variety of comfort functions like seat heating, comfort light, etc.
- Whirlspray technology
- Fresh out-of-the-shower feeling



FUNCTIONAL **DESIGN**

INNOVATION AT ITS BEST



GEBERIT DUOFRESH PURE AIR

The Geberit DuoFresh module removes bad air directly from the WC ceramic appliance, purifies it using a ceramic honeycomb filter and then returns it to the room. Thanks to a proximity sensor, the odour extraction always switches on automatically as soon as someone sits down on the toilet. The odour extraction is therefore also a great idea for guest WCs. Benefit from additional comfort thanks to an LED orientation light. The Geberit DuoFresh module can be easily installed in any Geberit Sigma cistern and can be combined with almost any actuator plate from the Sigma range.

FRESH AIR FOR YOUR WELL-BEING

- Unpleasant odours are extracted right at their source
- Discreet look thanks to the integration of the odour extraction unit into the concealed cistern
- Can be combined with most of the Sigma actuator plates
- Orientation light for the night
- Maximum ease of use




GEBERIT ACTUATORS TANGIBLE DESIGN

Reliable and attractively designed, Geberit actuator plates come in different styles, flush options, colours and finishes to complement all kinds of bathroom design. They offer functionality that will withstand being pushed time after time. And if you prefer a touchless solution or remote actuation, an integrated infrared sensor flushes the toilet. The remote control can be built into a hand rail to conveniently activate the flush.

DUAL FLUSH SAVES WATER

Actuator plates for two different amounts of water are our contribution to water saving. Environmental protection is also good for the budget. The dual flush system, with buttons for 3 or 6 litres of water, brings real water savings to every household.





PLAY OF COLOURS

FOR EVERY TASTE



DARK COLOURS

Black is beautiful - and this fashionable interior design colour is now popular in the bathroom too. Geberit's unadulterated interpretation features a stimulating interplay of glossy and matt elements. Not only the surfaces of the actuator plates are available in dark colours, but also the metal surfaces of the actuation buttons come in black chrome. These can be combined with all sorts of plate-surfaces and therefore offer a wide range of possibilities.

- Divers dark tones for the actuator surfaces in glass, plastic and slate.
- Black chrome actuation buttons for Geberit Sigma50 actuator plates
- Black chrome design rings on the buttons of Geberit Sigma21 actuator plates
- Matt black actuation buttons for Geberit Sigma30 actuator plates
- Geberit CleanLine80 in black chrome

WARM COLOURS

The classic golden tone of brass is experiencing a true renaissance and adds a touch of glamour to any bathroom. Red gold, with its intense copper tone, exudes a high-quality sense of warmth in bathrooms and makes a strong statement when combined with luxury surfaces in light or dark shades.

- Actuator surfaces in black walnut, concrete and copper look
- Brass and red gold actuation buttons for Geberit Sigma50 actuator plates
- Red gold actuation buttons for Geberit Sigma70 actuator plates
- Black chrome design rings on actuation buttons of Geberit Sigma21
- Geberit CleanLine80 in champagne

BRIGHT COLOURS

White is the traditional colour in a bathroom and will never lose its appeal. Refined matt and glossy surfaces reveal a different side to this classic choice for bathrooms and the design rings and stripes maintain a tone-in-tone look and create subtle accents.

- Matt and glossy surfaces for actuator plates in plastic, metal and glass
- White matt design rings on the actuation buttons of Geberit Sigma21 actuator plates
- White matt design stripe on Geberit Sigma30 actuator plates
- Geberit CleanLine in brushed stainless steel or tileable

SOLUTIONS FOR **MODERN BATHROOMS**

EVERYTHING FOR A WORKING SANITARY SYSTEM



GEBERIT DUOFIX FRAMED FUNCTIONALITY

The fastest installation solution is Geberit Duofix. It is a universal installation element that can be placed either inside or in front of a dry wall, as well as in front of solid constructions. As a pre-wall element, the Geberit Duofix is ideal due to its stability. No bricks are needed. Its height, the integrated feet, as well as its depth, are very easy to adjust, therefore simplifying the installation even more. With the wall fastening set, the self-supporting Duofix remains firmly anchored, when covered with panels.

GEBERIT DUOFIX OFFERS

- · Simple and fast installation, therefore cost-saving
- Structural walls are not influenced
- For new construction and renovation
- Pre-assembled and self-supporting
- For dry wall construction
- Load-bearing capacity of up to 400kg



GEBERIT INSTALLATION SYSTEMS LIMITLESS CREATIVITY

The Geberit GIS or the Geberit Duofix installation system allow a quick and easy frame installation, which support all kinds of sanitary ware from washbasins to toilets. There are no limits to creative bathroom ideas. Regardless of whether it's a new building project or the modernisation of an existing bathroom. For example you can place the toilet against a new partition wall that is creatively dividing space.

- · Individual assembly on-site
- · Prefabrication of whole units possible
- · New creative possibilities for your bathroom
- · For dry wall construction



DISCREET AND SMART

IMPORTANT DETAILS FOR YOUR BATHROOM



GEBERIT WALL DRAIN FOR SHOWERS – INNOVATIVE WALL-DRAINAGE

Floor even solutions for showers are getting more and more popular. An alternative to traditional wet room drainage is the Geberit wall drain for showers which integrates the drainage into the wall. The drain is not interrupting the floor and this opens up the room. The hair trap can be easily accessed and the removable front cover makes cleaning quick and easy. Floor heating can be installed without

any interruption underneath the floor of the shower.

DISAPPEARING IN THE WALL

- Never standing on the drain againMore freedom in your bathroom
- Classy and highly functional design
- Easy cleaning



FLOOR EVEN SHOWER SOLUTIONS - SHOWER IN STYLE

The Geberit CleanLine shower channel is an alternative for floor even showers. It has a two-piece design: The trap is mounted below the surface and a sealing foil is firmly connected to the drain to ensure maximum tightness. On top there is a collector surface in stainless steel, which can be cut to length. It can be placed either close to the wall or in the middle of the shower area.

CROSSING THE CHANNEL

- Two positions for the installation: in the room centre or at the wall
- Unique design with collector surface comb insert and trap
- Simple cleaning and modern linear appearance



↑ GEBERIT TRAPS AND BATHTUB DRAINS – THE PERFECT FLOW

Geberit traps for washbasins are shaped for optimised flow. Among other things, Geberit uses computer-animated simulation technology in the continuous development of products. The traps for washbasins therefore offer a high discharge rate as well as a considerable self-cleaning effect which prevents clogging.

Geberit bathtub drains ensure simple, safe and tension-free installation in almost any construction situation. The Geberit traps are shaped for optimised flow, thus ensuring a high discharge rate and very good self-cleaning effect.

BEAUTIFULLY FUNCTIONAL

- Elegant design
- Self-cleaning
- High discharge rate



- Elegant and modern design
- Self-cleaning bathtub drains and traps
- Several surface colours available





- Easy cleaning
- More hygienic
- High discharge rate

INTELLIGENT DESIGN FLEXIBLE COMPONENTS

PRIVATE PUBLIC SPHERE



T GEBERIT URINAL SYSTEM THE COMPLETE SOLUTION

The Geberit urinal system includes the ceramic, the integrated flush system and the urinal element. Only 0.5 litres of water are enough to ensure an optimal flushing out as the spray-head has been precisely designed to fit the ceramic pan.

There are three options of operation: mains or battery operation or as a self-sustaining unit using an integrated generator.

The maintenance is very simple, as the ceramic unit does not need to be removed from the wall.

COMPLETELY CLEAR WHY:

- All from one source
- Easy maintenance
- Water saving
- For mains, battery or self-sustaining operation
- Waterless operation possible
- Quick solution



GEBERIT PARTITION WALLS COMFORTABLE PRIVACY

The Geberit partition walls are made of either glass or plastic and come in a trapezoid shape.

They are secure, durable, easy to care for, and meet high aesthetic demands. The attachment of the glass partition walls is entirely hidden by a cover made of anodised aluminium. The track is securely held by a magnetic system, which can only be removed with a special technology. The hidden attachment not only looks better, it is also easier to keep clean than visible attachments.

HIDE AND SEEK:

- Secure and durable material
- · Hidden attachment to the wall
- Several colours available
- Made of glass, ceramic or plastic



T GEBERIT BARRIER-FREE SOLUTIONS FULL ACCESS

Geberit offers products that unite modern design and reliable functionality. The additional products for the less abled integrate harmoniously in the rest of a modern bathroom and there is no reason not to design a beautiful place of well-being.

From the cistern, the ceramics, remote actuation, to washbasins and special traps: a lot of possibilities to make a bathroom barrier-free.

DESIGN AND FUNCTIONALITY:

- Reliable and long-lasting quality
- Modern design
- Installations bear heavy loads up to 400 kg



- Minimal water-consumption with 0.5 litres
- Three options of operation: with battery, mains and self-sustaining generator
- Rimfree ceramics
- Touchless flush actuation for improved hygiene



- Easy maintenance
- Easy retrofitting possible



PUBLIC AREAS HANDS-FREE

SOPHISTICATED HYGIENE




↑ GEBERIT TAP SYSTEM TOUCHLESS TECHNOLOGY

The Geberit tap system provides functional reliability, particularly in highly frequented areas. The tap housing is anchored firmly in the Geberit installation element and delicate components are separate from the tap, virtually eliminating the risk of damage due to moisture or vandalism. In the past, it was the control technology which made many touchless taps larger and less elegant than conventional taps. Geberit's new tap system provides a superior solution to this problem.

TAP DANCE:

- Easy maintenance
- Water saving
- Very hygienic
- Vandal-proof
- For mains or battery operation



GEBERIT URINAL AND WC CONTROLS INTELLIGENT FLUSHING

Geberit urinal and WC controls detect the presence of the user with shortwave infrared emissions and activate the automatic flush immediately after each use. The sensor is protected by a highly resistant and yet elegant cover. In addition to the flushing after use, automatic flushes can be programmed at set intervals to avoid stagnation in the toilet and pipes. This means that for every given set of circumstances it is possible to find the balance of hygiene and economy of water consumption.

PHYSICAL CONTACT REDUCED TO THE MAX:

- · Programmable flushing
- Water saving
- Hygienic
- Elegant design
- Vandal-proof
- No need for fragrance blocks



DRAINING AT THE HIGHEST STAGE

THE GEBERIT WASTE WATER DRAINAGE SYSTEMS



T GEBERIT HDPE THE MULTI-PURPOSE SOLUTION

The Geberit HDPE drainage system delivers optimal performance. The system pipes are easily welded and guarantee not only high chemical, thermal and mechanical strength but are also absolutely watertight and possess an extraordinarily high longitudinal strength. Geberit HDPE pipes can even be installed in concrete. Geberit HDPE is ideal for prefabrication. With the majority of work carried out in the workshop, the installation requires just a few simple connections on-site. The light weight of HDPE pipes allows the transport of full assemblies from the workshop to where they are required.

REASONS FOR GEBERIT HDPE:

- Resistant to impact and highly
 floxible
- · Completely leak-proof
- Resistant to chemicals and high temperatures
- Wide range of diameters
- Cast in concrete possible
- Easy to prefabricate away from site



GEBERIT SUPERTUBE THE SPACE-GAINING SYSTEM

The Geberit SuperTube technology is based on the perfect interplay between four system components. Three clever fittings coupled with the tried-and-tested Geberit HDPE discharge pipe with its high load-bearing capacity combine to create an innovative hydraulic solution that also brings clear additional benefits. These components are permanently welded to ensure a tight connection in the long term.

GEBERIT SUPERTUBE PROS:

- Best solution for high-rise buildings
- Up to 40% more living and floor space
- Horizontal pipelines without slope*
- Compatible with Geberit HDPE & Silent-db20
- Simple planning and installation
- Smaller, consistent pipe diameter
- No additional ventilation pipes
- Economic alternative to conventional discharge stacks

THE EFFECTIVE RAIN SOLUTION

GEBERIT ROOF DRAINAGE SYSTEM



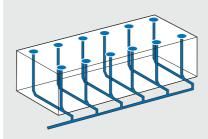
NOT AFRAID OF CATS AND DOGS

The Geberit Pluvia roof drainage system includes roof outlets, pipes and fittings made of Geberit HDPE. Unlike conventional roof drainage methods, the Geberit Pluvia system functions as a syphonic system. The pipeline fills completely as rapidly as possible and creating a negative pressure. The water is drawn away by suction and not allowed to drain away constantly. This also ensures an improved self-cleaning function.

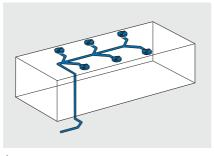
The system is cost-effective as smaller pipe diameters can be applied and the Geberit Pluvia system uses significantly fewer stacks and less underground pipes. The Geberit Pluvia roof outlets are linked together directly under the roof with a non-sloping collector pipe. Large roof areas can therefore be drained through a single discharge stack.

This simplifies planning and reduces construction time, and it enables planners and architects to go new ways in planning and development of drainage solutions.

There is a wide range of Geberit Pluvia outlets available, allowing the connection with every roof material. They can also be transformed into emergency outlets with an additional installation kit.



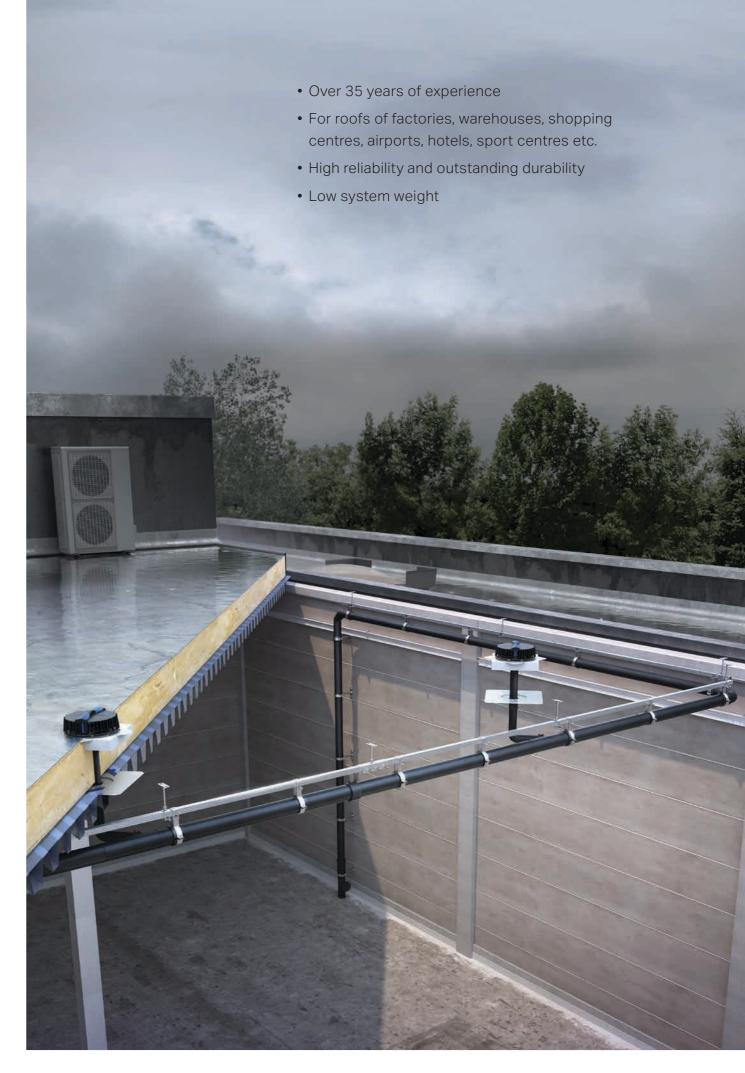
T Conventional roof drainage system



Geberit Pluvia syphonic roof drainage system

10 GOOD REASONS TO GO FOR GEBERIT PLUVIA

- Wide range of applications
- Space-saving
- · Less downpipes
- Cost-saving installation
- · Less work on-site
- Functions as a syphonic system
- Large areas can be drained through a single discharge stack
 - Small pipe diameter
- Less underground pipes, less manholes
- Outlets for all roof types



· Optimally coordinated system with fittings, pipes and pressing tool with pressing jaw or collar Safety during processing: non-pressed connections immediately apparent Strictly implemented quality requirements ensure permanently tight connections Flexibility and economic efficiency through systems that can be combined with one another

SIMPLY CONNECTED

THE GEBERIT SUPPLY SYSTEMS



DON'T STRESS. PRESS. EASY ASSEMBLING

Safe and long-lasting connections are the primary goal in all areas of pipe installation. In addition, a quick and easy installation is important to the plumber. The pressing systems Geberit Mapress and Geberit Mepla meet these requirements perfectly. Transitions between different product materials and systems can be realised without any problems thanks to the numerous adapters. For example, in heating installations, Geberit Mapress Carbon Steel can be used for the basement distribution and the riser pipe and the Geberit Mepla multilayer pipe system for the radiator connection – no need for complicated sealing with hemp or the use of a threaded adapter. Just insert, press, done.



GEBERIT MAPRESS THE ALLROUND TALENT

When it comes to hygiene, temperature, pressure or aggressive liquids, you will always make the right decision by choosing Geberit Mapress Stainless Steel, which has proven its worth well, not only in domestic installations, but also in industrial plants. Geberit Mapress Stainless Steel has obtained VdS approval as well as all relevant international approvals for use in sprinkler systems.

THE ALLROUND TALENT:

- For extreme requirements in terms of drinking water hygiene and a high load bearing capacity
- Chemical and thermal disinfection possible
- Can be used for a multitude of media using the corresponding seal rings
- Pressing indicator identifies non-pressed connections even before the pressure test
- Large assortment: 11 dimensions from 12 to 108 mm, roughly 500 fittings
- System compatibility with Geberit Mepla and the other Geberit Mapress product materials



↑ GEBERIT MEPLA THE VERSATILE OPTION

The Geberit Mepla pipe, an aluminium/ PE multilayer pipe, allows for easy, safe and flexible processing, whilst also complying with high hygiene standards. The fittings ensure a high degree of safety during processing as well as reliable tightness. These characteristics make Geberit Mepla especially suited to drinking water supply and radiator connections.

FAST AND FLEXIBLE:

disinfected

- Inherently stable, flexible and corrosion-resistant
- Non-pressed connections are visibly leaky
- High resistance to pressure
- Pipes and fittings hygienically sealed
- Pipes and fittings hygierically sealed
 Can be chemically and thermally
- Suitable for any drinking water quality
- Adapters for all Geberit installation elements
- Adapters for quick connections to Geberit Mapress



Geberit South East Asia Pte Ltd Regional Headquarters

Aperia Tower 1 8 Kallang Avenue, #17-09 Singapore 339509

T +65 6250 4011 F +65 6250 4211 sales.sg@geberit.com

www.geberit.com.sg

Hong Kong Office

Unit B, 11th Flr, CKK Commercial Centre, 289 Hennessy Road, Wan Chai Hong Kong

T +852 2575 5960 F +852 2575 2667 sales.hk@geberit.com

Malaysia Office

Q Sentral, Level 35-02 (East Wing) 2A, Jalan Stesen Sentral 2, KL Sentral, Kuala Lumpur 50470 Malaysia

T +60 3 2731 9228 F +60 3 2731 9399 sales.sg@geberit.com

Philippines Office

Unit 4104, Regus GT Tower, 41/F GT Tower Building, Ayala Ave., cor dela Costa St., Makati City, Metro Manila, 1224 Philippines

T: +63 2 8651 6546 F +63 2 840 6501 sales.sg@geberit.com

South Korea Office

#301 JS Building, 213-5 Nonhyun-Dong, Gangnam-Gu, 135-090 Seoul, South Korea

T +82 2 543 4166 F +82 2 543 4123 sales.kr@geberit.com

www.geberit.co.kr

Taiwan Office

4F-6, No.57, Sec 1, Dunhua S. Road, Songshan Dist., Taipei City 10557, Taiwan

T +886 2 2579 8736 F +886 2 2577 3365 sales.tw@geberit.com

Thailand Office

True Digital Park West, Unit SH572, 5th level 111 Sukhumvit Road, Bangchak, Phra Khanong, TH-10260 Bangkok

sales.sg@geberit.com

Vietnam Office

9th Floor, WorkPlace PL2, 16 Nguyen Truong To Street, Ward 12, District 4, Ho Chi Minh City Vietnam

sales.sg@geberit.com

